

on the Rhino-Rack web site for comprehensive instructions on fitting racks to your vehicle. *RLT600 Parts as separate.

Item	Component	Qty	Part No.
1	M6 Nut 30x25x5mm	4	N035A
2	Instructions	1	R1008

Document No: R1008 Issue: 01

Prepared by: Kayle Everett

CONTROLL

CONTROLLED RHINO-RACK QMFK11 Note: Please refer to 'Fit My Car' on the Rhino-Rack web site Item Component Qty Part No. for comprehensive M6 Nut instructions on fitting racks N035A 30x25x5mm to your vehicle.

Document No: R1008 Issue: 01 Prepared by: Kayle Everett

Instructions

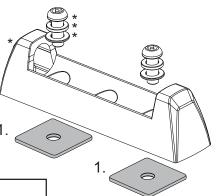
R1008

1

2



QMFK11



Please refer to 'Fit My Car'				
on the Rhino-Rack web site for comprehensive	Item	Component	Qty	Part No.
instructions on fitting racks to your vehicle. *RLT600 Parts as separate.	1	M6 Nut 30x25x5mm	4	N035A
	2	Instructions	1	R1008

Issue: 01

Document No: R1008

Prepared by: Kayle Everett

RHINO-RACK QMFK11 Note:

Please refer to 'Fit My Car' on the Rhino-Rack web site for comprehensive instructions on fitting racks to your vehicle. *RLT600 Parts as separate.

*RLT600 Parts as separate.

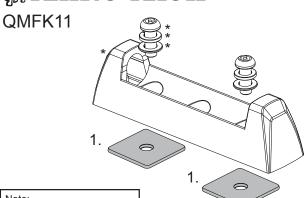
Item	Component	Qty	Part No.
1	M6 Nut 30x25x5mm	4	N035A
2	Instructions	1	R1008

CONTROLLED

Issue: 01 Document No: R1008 Prepared by: Kayle Everett



CONTROLLED



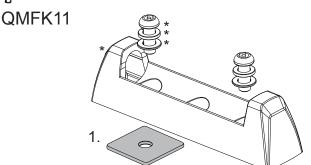
Note:

Please refer to 'Fit My Car' on the Rhino-Rack web site for comprehensive instructions on fitting racks to your vehicle. *RLT600 Parts as separate.

Item	Component	Component Qty Part No	
1	M6 Nut 30x25x5mm	4	N035A
2	Instructions	1	R1008

Issue: 01 Document No: R1008 Prepared by: Kayle Everett

RHINO-RACK



Note:

Please refer to 'Fit My Car' on the Rhino-Rack web site for comprehensive instructions on fitting racks to your vehicle. *RLT600 Parts as separate.

Item	Component	Qty	Part No.
1	M6 Nut 30x25x5mm	4	N035A
2	Instructions	1	R1008

Issue: 01 Document No: R1008 Prepared by: Kayle Everett