

Rhino Heavy Duty Fit Kit (31102)

Place these instructions in the vehicle's glove box after installation is complete.

Important: Please read these instructions carefully prior to installation.

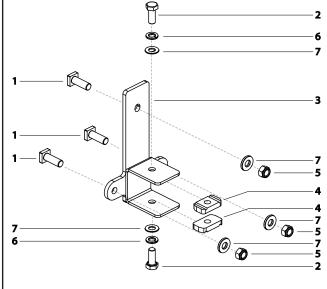
Check the contents of kit before commencing fitment and report any discrepancies

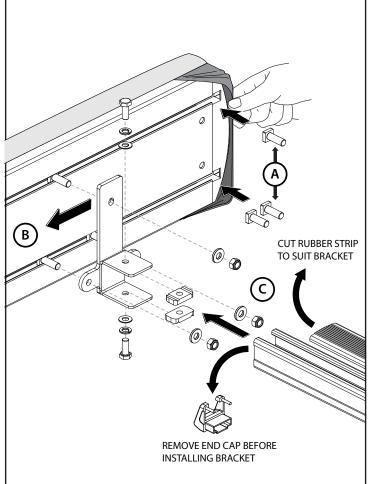
This kit is to be used in conjunction with the fitting kit supplied with your Rhino Rack FOXWING Awning by OZTENT

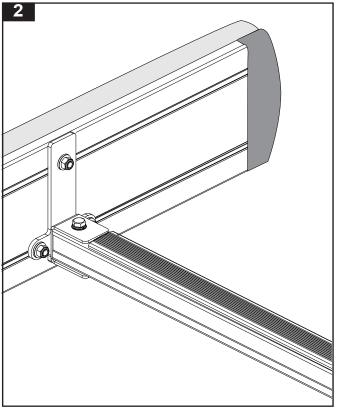
Parts List

| Item | Component Name | Qty | Part No. |
|------|----------------------|-----|----------|
| 1 | M8 x 20 T-Bolt | 6 | B096 |
| 2 | M8 x 20 Hex Screw | 4 | B020 |
| 3 | Foxwing HD Bracket | 2 | C714 |
| 4 | M8 Channel Nut | 4 | N003 |
| 5 | M8 Nyloc Nut | 6 | N028 |
| 6 | M8 Spring Washer | 4 | W019 |
| 7 | M8 x 17 Flat Washer | 10 | W020 |
| 8 | Fitting Instructions | 1 | RR212 |

Option A

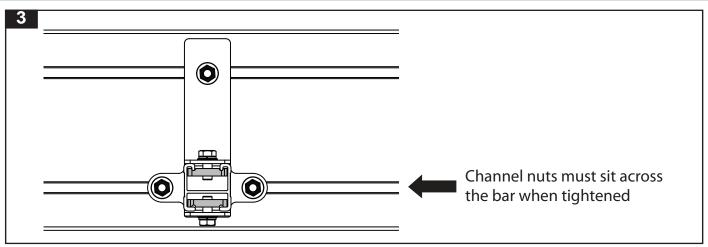


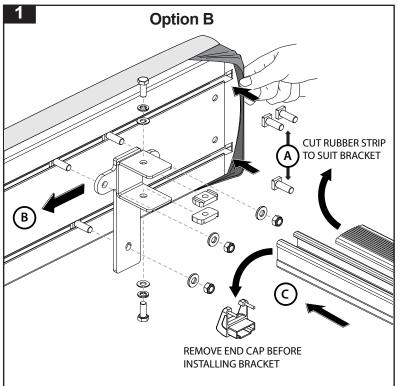


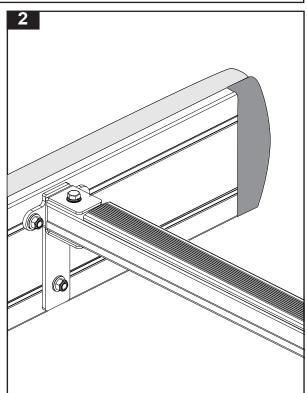


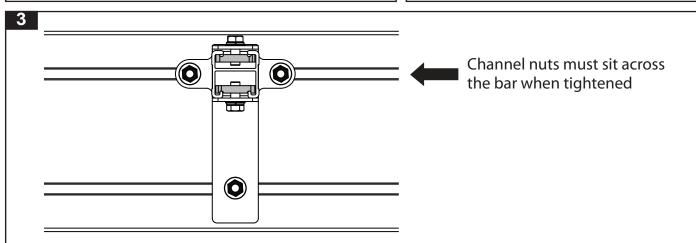


Rhino-Rack FOXWING Heavy Duty Bracket









Rhino-Rack 3 Pike Street, Rydalmere, NSW 2116, Australia. (Ph) (02) 9638 4744 (Fax) (02) 9638 4822

Document No: RR212 Prepared By: Andy Wana Authorised By: Gary England

Issue No: 01

Issue Date:25/03/2009